100-7100 Caraloc Door Set





Specifically designed for light duty entrance and compartment doors, this complete door set provides exterior paddle handle and plunger latch with L handle inside release in a compact, back-to-back configuration.

TriMark. Interactive. Product. Selector

Global Locations:

TriMark Corporation

500 Bailey Avenue P.O. Box 350 New Hampton, Iowa 50659 United States Tel: 641-394-3188 Fax: 641-394-2392 1-800-447-0343 www.trimarkcorp.com

TriMark Europe

Cedar Court Walker road Bardon Hill Coalville LE67 1TU United Kingdom Tel: +44(0)1530 512460 Fax: +44(0)1530 512461 www.trimarkeu.com

TriMark (Xuzhou)

Building A5 Jingwu Road Xuzhou Economic **Development Zone** Xuzhou, Jiangsu 221004 PR China Tel: +86 516 8773 0018 Fax: +86 516 8773 0058 www.trimarkcn.com



TriMark Corporation

11/22-1

A TriMark.

100-7100 Caraloc Door Set

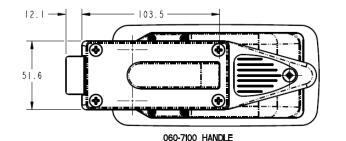
FEATURES/BENEFITS:

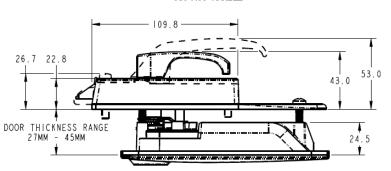
- Sturdy, narrow width, low profile exterior paddle handle can be used in various orientations
- KeyOne Plus allows for single keying option with wide variety of key coding available
- Kitted with a variety of available interior plunger latch mechanisms and L-handle inside releases

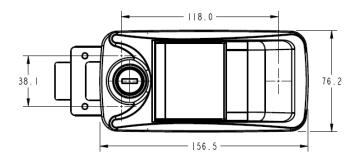
AVAILABLE:

- Choice of low-profile L handle or large L handle inside release
- Supplied with various base plate configurations to accommodate door thickness from 25mm (.98") to 36mm (1.97")
- Lock can be keyed to match other TriMark door products with KeyOne Plus for a single-key system, keyed alike or provided non-locking

For more information visit www.trimarkcorp.com







MATERIAL:

- Sturdy zinc die-cast alloy paddle/latch housing, paddle, L handle and plunger
- Paddle actuator: Glass filled nylon or zinc die cast

FINISH:

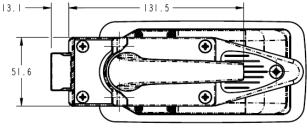
• Paddle handle/latch/L handle: Standard black or silver powder-coated. Other color options available upon request

INSTALLATION:

- Easy to install using provided fixings, base plates and gasket
 - Paddle handle (3) 5mm fixing screws (included). Recommended mounting fastener torque not to exceed 6 N-m (50 lbf-in)
 - Latch/L handle (4) M5 fixing screws (included). Recommended mounting fastener torque not to exceed 6 N-m (50 in-lbs)

Individual part dimensions are for reference only. Refer to individual part drawings for complete dimensions, specifications, and installation procedures. Engineering assistance and application drawings are available.

Caution: Product does not meet FMVSS 206 (ECE R11) load requirements.



060-7200 HANDLE

